Combustible waste

·Write your name on the bag ·Take the trash bag out to the station by 8:00 in the morning.

(By 7:30 in the morning in Yuhara,) Himekawa Onsen, and Oami areas

Every Monday and Friday.

Please drain any kind of excess water from food

Put the waste in designated combustible trash bags (bag size: large, medium, small).

- Miscellaneous papers

plastic containers and packaging plastic bottles should be sorted as recyclable resources.

- Drain any kind of excess water from food waste.
- Edible oils that cannot be recycled should be hardened or absorbed with paper or rags.
- ★Illegal dumping and incineration of waste are prohibited by law!

(Food waste and paper waste)



Food waste should be treated in house as much as possible with composting or processing equipment.

% Paper waste means the ones that cannot be recycled. such as miscellaneous papers.

(Plastic products)

Toys, CDs, video tapes, non-recyclable plastics, etc.



Completely remove gas and oil from disposable lighters.

In case of large quantities, contact the staff in charge of resident at the local government office.

(Leather and rubber products)

Bags, leather shoes, rubber shoes, etc.



(Wood waste)

Branches, disposable chopsticks, etc.



Cut it into a size that fits in a garbage bag and put it in the designated bag.

(Dirty cloth/clothing)



Cut them into pieces less than 50cm square. Clean clothing (excluding underwear and socks) should be sorted as recyclable resources.

(Diapers)



Dirty diapers should be discarded in the toilet.

Metals (Including steel cans)

·Write your name on the bag
·Take the trash bag out to the
station by 8:00 in the morning.

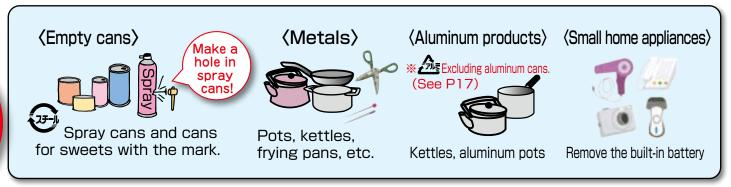
(By 7:30 in the morning in Yuhara,)
(Himekawa Onsen, and Oami areas)

Unsorted items will not be collected from the station.

First Tuesday, once a month.

Designated metal-only bags, Put them in bags (bag size:large, medium, small)
Small home appliances that fit in the designated bag can be put out as metals,
but please use the Hakuba Recycling Center / village Oversized waste as much as possible.

- Take the steel cans out as "Metals." (Do not mix aluminum cans.)
- Make sure to open a hole in the spray can and remove the gas completely.
- ●An empty can is up to the size of an 18-liter square can.
- Small dangerous items such as sewing needles, razors, and nails should be placed in a can, and the word "Kiken (Dangerous)" should be written on it.



*The above (Empty cans), (Metals), (Aluminum products), and (Small home appliances) can be mixed in the same bag.

Dry battery cells

First Tuesday, once a month.

Put them in a trash bag where we can see the contents.

- Small dry battery cells, button batteries, and small rechargeable batteries for mobile phones, etc.
- Do not mix them with "Metals."



We would like to ask for your cooperation for separation and volume reduction.

China/glasses

Take the trash bag out to the station by 8:00 in the morning.

(By 7:30 in the morning in Yuhara,)

(Himekawa Onsen, and Oami areas)

*Unsorted items will not be collected from the station.

They can be sold as resources.

Aluminum cans

Check the calendar for the collection date.

Put them in a clear plastic bag.

If you can see the contents, you can use a translucent bag. Rinse bottles for food and drinks, cosmetics, and medicines, and separate them into "Glass bottles" for recycling.

Recycle beverage bottles!

Do not put fluorescent lamps (straight tube type) or fluorescent lamps (round/circle type) out. bottle:
They are collected at Hakuba Sanroku Clean Center and Chikunizaki Warehouse.

Construction waste (window glass, etc.) should be disposed of on an oversized waste collection day or for industrial waste treatment.



(Glasses)



\Light bulbs \\
Incandescent bulbs/LEDs



Items that cannot be put out.

Fluorescent lights, window glasses, etc.

*For bottles made of milk-white ceramics for alcoholic beverages and glass containers for ointment, please sort them as "China/glasses."

Fourth Wednesday, once a month.

Put them in a clear plastic bag.

If you can see the contents you can use a translucent bag.



mant aro

- Rinse with water and gently crush.
- ■Bottle-type lids and cans' lids (made of aluminum) should also be sorted as "Aluminum cans."
- Aluminum pots and aluminum foil other than empty cans should be sorted as "Metals."



Do not mix steel cans. They should be sorted as "Metals."

News papers

•Take them out to the station by 8:00 in the morning.

(By 7:30 in the morning in Yuhara,)

(Himekawa Onsen, and Oami areas)

**Unsorted items will not be collected from the station.

They can be sold as resources.


Cardboard

Second Tuesday, once a month.

They can be sold as resources.

May August November February Not collected Bind them with a string in crisscross fashion.

- •You may mix flyers in newspapers.
- Brochures can be sorted as magazines and miscellaneous papers.
- ●The string does not have to be a paper string.



Fourth Tuesday, once a month

July February Not collected

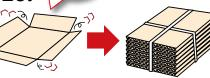
Bind them with a string in crisscross fashion.



- Make the cardboard flat and uniform in size.
- Do not mix anything other than cardboard, such as thick papers or paper containers and wrapping papers.
- The string does not have to be a paper string.







We would like to ask for your cooperation for separation and volume reduction.

be sold as resources. Magazines, miscellaneous da

They can

 Put the waste out to the station by 8:00 in the morning. By 7:30 in the morning in Yuhara, Himekawa Onsen, and Oami areas from the station.

Third Tuesday, once a month.

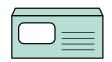
Bind them with a string in a crisscross fashion.

Miscellaneous papers are great resources!

- ■Sort them by size. ■Never mix plastic bags, etc.
- The string does not have to be a paper string.

How to take the waste out.

Remove the vinyl window and cellophane tape from the envelope.



Put small papers in an envelope or a paper bag.

Keep the big ones as they are and bundle them together with magazines.



You can bundle magazines and miscellaneous papers together!

What are "Magazines"? Books, notebooks, magazines, manga books, catalogs, picture books, etc.

What are "Miscellaneous papers"?... You cannot put them out as paper container packaging, but they can be recycled as miscellaneous papers.



Paper waste Notifications from government offices and schools, drawing paper, brochures, posters, copy papers, without the mark toilet papers and paper tubes, envelopes (cut out the window), calendars, heavy stock papers inserted in a shirt, post-it notes. New Year's cards (not photographs), size tags and price tags of clothing, etc.

Items that cannot be put out The following items cannot be sorted as "Magazines/Miscellaneous papers."

- •Flip and peel type postcards
- Thermal papers (receipts, fax papers, etc.)
- •Water-resistant papers (paper cups, paper plates, etc.)
- Carbon papers (copies of label for delivery, etc.)
- Papers with smell (wrapping paper of soap, paper box of detergent, etc.)
- Photosensitive papers (blue-printed copy papers), photos, album mounts
- Adhesive tapes (such as packaging tapes and cellophane tapes)
- File brackets and paper clips
- Fabric products (such as binding cords)
- Films (film part of an envelope, etc.)
- Plastic products (negatives, etc.)

Paper container packaging

Take the waste out to the station by 8:00 in the morning.

(By 7:30 in the morning in Yuhara,)

(Himekawa Onsen, and Oami areas)

*Unsorted items will not be collected from the station.

Second Thursday, once a month.

Put them in a clear plastic bag.







It is also possible to put them out in a paper bag with a mark.

Make sure to close the opening so that the contents do not fall out.

Very dirty papers or odorous papers should be sorted as "Burnable garbage."

Core of toilet paper, etc., should be sorted as "Magazines/Miscellaneous papers."

Paper cups and plates should be sorted as "Combustible waste."

●Tissue boxes, chocolate and other confectionery boxes, cylindrical boxes, outer boxes, partitions, insoles of food, etc.

•Wrapping papers for gifts

- Paper bags from supermarkets and department stores
- Mount for yogurt and pudding, mount for clothing, etc.

How to other than paper.





They can be sold as resources.

Paper packages

Use the garbage collection service at the supermarket, too.

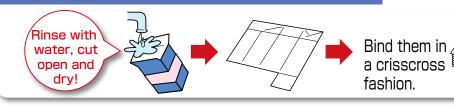
Second Thursday, once a month.

Bind them in a crisscross fashion.

Only white ones are eligible.

out.

- For those with silver inside, sort them as "Paper container packaging."
- Remove any plastic spouts, if any.





Look for this mark! Items without the mark are not eligible.

Plastic container packaging

 \cdot Take the trash bag out to the station by 8:00 in the morning. (By 7:30 in the morning in Yuhara, Himekawa Onsen, and Oami areas WUnsorted items will not be collected from the station.

First and Third Thursdays, twice a month.

Put them in a clear plastic bag.

see the contents

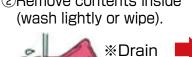


- ■Use up the contents, rinse and dry thoroughly.
- Very dirty items and odorous items should be sorted as "Combustible waste." (Used toothbrushes, straws, pumps of shampoo bottles, etc., zip lock bags, plastic wraps, etc.)

well.

3 Put them in a clear plastic bag. ①Completely use up ²Remove contents inside







*There is no designated

bag.





Bags

- Wrapping of sweets and candy
- Plastic shopping bags/plastic bags of clothing
- Bags of ready-to-eat meals and frozen foods
- Bags of vegetables, noodles, breads, etc.
- ■Thin outer films around the containers of cup noodles, puddings, etc.

Cups and packs

- Containers of cup noodles, puddings, ready-to-eat meals, lunch boxes from convenience stores, etc.
- Egg cartons and jelly cups, etc.
- Outer case for medicine, cosmetics, daily necessities, etc.
- Package of toothbrushes, etc.

Trays



- Travs for fruit
- ●Trays for side dishes and sweets ■Trays for fresh food *White trays should be sorted separately as "White trays."

Nets, etc.

- Nets of tangerines and onions, etc
- Styrofoam net wraps of apples and peaches, etc.

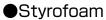
Bottles, etc.

- Containers of sauces, soups, lactic acid bacteria drinks, etc.
- Containers of detergents, shampoos and conditioners
- Containers of mouthwash and eve drops

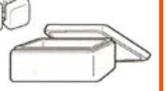




Cushioning materials, etc.



Cushioning materials (bubble wraps)



**Only when you bring cushioning materials to Hakuba Sanroku Clean Center or Kita-Alpus Eco Park, they will be accepted as "Combustible waste," instead of "Plastic container packaging."

Lids, labels, etc.



- Caps of plastic bottles and labels showing the product name on the plastic bottles
- Plastic lids for glass bottles

Items that cannot be put out. Do not mix the following items!

- Dirty items, items that are difficult to remove dirt
- (Used toothbrushes, straws, pumps of a shampoo bottle, zip lock bags, plastic wraps, etc.)

ि Items without the mark

- Non-container packaging (plastic products)

 Vinyl hoses, vinyl strings, straws, video tapes,
 toys, hangers, basins, buckets, tapper wares, plastic wrap, etc.
- Non-plastic productsCup noodle containers, yogurt containers, cups, etc. made of paper.

Bottles with the mark

●Bottles for soft drinks, alcoholic beverages, soy sauce, mirin and non-oil type dressings
→Sort them as "Plastic bottles"

White trays

First and Third Thursdays, twice a month.

Put them in a clear plastic bag.

For colored and patterned trays, sort them as "Plastic container packaging."

Use the collection service at the supermarket, too.



Colored trays





Rinse and dry!!

If you can see the contents

you can use a translucent bas

We would like to ask for your cooperation for separation and volume reduction.

Glass bottles

Put the trash bag out to the station by 8:00 in the morning.

(By 7:30 in the morning in Yuhara,)

Himekawa Onsen, and Oami areas)

**Unsorted items will not be collected from the station.

Plastic bottles

Fourth Thursday, once a month.

Put them in a clear plastic bag.

If you can e the contents, you can use translucent bag. White containers such as medicine containers and sacred sake bottles should be sorted "China/glasses."

- Remove the lid, aluminum and vinyl, and divide them into three different types including no color, brown and other bags.
- Milk white or ceramic bottles, glass dishware, and glass medicine contains should be sorted "China/glasses."

How to take the waste out.

① Remove the lid, crown and aluminum cover.

*There is no need to remove the paper sticker.

② Make sure to rinse inside. *Drain well. 3 Sort them by 3 types: no color (transparent), brown, and others.

4 Put them out in a clear bag.







%Issho-bottles (1.8L) and beer bottles should be returned to the stores as much as possible

Check the calendar for the collection date.

Put them in a clear plastic bag.

- ■Take off the lid and label, and sort it as a plastic container and packaging.
- ■There is no need to remove the ring.



Look for this mark!

Items without the mark are not eligible.

Rinse with water.







Clothing, fabric

·Take the trash bag out to the station by 8:00 in the morning. /By 7:30 in the morning in Yuhara, Himekawa Onsen, and Oami areas *Unsorted items will not be collected from the station.

Check the calendar for the collection date.

Put them out in a clear bag.

If you can see the contents. vou can use a translucent bag

- ■Be sure to put in a clear plastic bag to prevent the waste from being dirty and getting wet.
- Buttons and fasteners can be left on. Remove the curtain hooks.

Remove packaging bags and price tags.

Wash the items with strong odor. and remove the odor.

How to put them out



Wash them.

(2) Put them out in a clear bag.





Hakuba Recycling Center TEL 0261-72-3312

Accepted from Mondays to Fridays every week. From 9:00 am to 3:00 pm Not open on Saturdays, Sundays and holidays

There are special days to accept items during summer and winter. (The schedule will be announced each time.)

> Please follow the sorting method and how to put out the items for collection, and put them out in time.

Dry cells, etc.

Put them in a designated box.

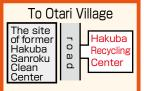
Items that can be put out.

- Cylindrical dry cells
- Button-type batteries
- •Small rechargeable batteries



For button-type batteries and small rechargeable batteries, please use the collection boxes placed at recycling collaborating stores such as electronics stores and home electronics mass retailers as much as possible.

At Hakuba Recycling Center, burnable trash and recyclable waste are accepted. Please use the Center. (See page 2 of the separate file for the method to bring in waste.)



(Recyclable waste to be collected.)



Plastic container packaging



Paper container packaging

Newspapers

White trays



Paper packages

Magazines, miscellaneous papers, fliers

Glass bottles



Metals

Including steel cans (Put them in a designated bag.)





Small home appliances

Clothing, fabric

Combustible waste (Put them in a designated bag.) China, glasses

*Broken window glasses are allowed.

Reflective oil stoves, gas stoves, and toilet seats with warm-water shower feature are not small appliances.

Fluorescent lights, fluorescent lamps Put them in a designated box.

Items that can be put out.

Straight tube fluorescent lights (Up to 40W length)

Circle florescent lights (Round/circle type)



Broken items, wet items, incandescent bulbs, LED bulbs, glow lamps, etc., should be sorted as "China/glasses" or "Oversized garbage (fees applied)."

Thermometers and clinical thermometers using mercury

•Put them in a designated box.

Items that can be put out.

Thermometers and clinical thermometers using mercury



Put them out without breaking them. Alcohol type (red and blue liquid) should be sorted as "China/glasses."

Waste cooking oil (vegetable oil)

Please bring them in a clear empty bottle. Do not use an 18-lietter square can.

Items that can be put out.

Vegetable oil used at home (Edible oil used for fried foods, etc.) Sovbean oil, rapeseed oil, safflower oil. corn oil.

salad oil. etc.



- · Animal oil (such as lard), salad dressing, hot sesame oil
- · Very dirty oil
- · Machine oil, oil, gasoline, heating oil





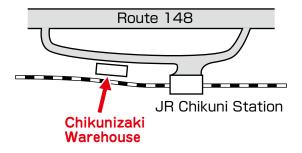
Chikunizaki Warehouse, Recyclable waste collection

From 9:00 to 12:00

on the designated collection dates.

Please follow the items and separation method for collection, and put them out within the specified time.

To Hakuba village



Please check the collection dates on the calendar.

(Recyclable waste to be collected.)



Plastic container packaging



Paper container packaging

Newspapers

White travs



Paper packages

Magazines, miscellaneous papers, fliers

Glass bottles



Aluminum cans



Cardboard



Clothing, fabric

Dry cells, etc.

Put them in a designated box.

Items that can be put out.

- Cylindrical dry cells
- Button-type batteries
- Small rechargeable batteries



For button-type batteries and small rechargeable batteries, please use the collection boxes placed at recycling collaborating stores such as electronics stores and home electronics mass retailers as much as possible.

Fluorescent lights, fluorescent lamps •Put them in a designated box.

Items that can be put out.

- Straight tube fluorescent lights (Up to 40W length)
- ■Circle florescent lights (Round/circle type)



Broken items, wet items, incandescent bulbs, LED bulbs, glow lamps, etc., should be sorted as "China/glasses" or "Oversized garbage (fees applied)."

Waste cooking oil (vegetable oil)

Please bring them in a clear empty bottle.
 Do not use an 18-lietter square can.

Items that can be put out.

- Vegetable oil used at home (Edible oil used for fried foods, etc.) Sovbean oil, rapeseed oil, safflower oil, corn oil,
- salad oil. etc. Please do not put the following items out.
- · Animal oil (such as lard), salad dressing, hot sesame oil
- · Verv dirty oil
- · Machine oil, oil, gasoline, heating oil





There is no collection in August and from December to March.

From April to July and September to November, the collection takes place on the second Saturday from 9:00 to 12:00.

home appliances are also collected at the same time.

▶ In April, May, July, September, October and November, the collection site is at the vacant lot along the national highway | Otarimura | in Kudarise district (south side of Santeinn Otari)

■In June, from 9:00 to 10:30, it will be at south side of the Shima Onsen parking lot. From 11:00 to 12:30, it will be at the Yamatsubaki parking lot.

■A collection fee is required. It may change during the year.

(Price list (Reference price including tax))

	Items	Fees
Oversized waste	Electric blankets (mattresses), futons, skis, snowboards, snowboard shoes, ski shoes, carpets, kotatsu, strollers, floor chairs, etc.	1,000 yen
	Tires without a wheel (small, regular)	550 yen
	Tires with a wheel (small, regular)	650 yen

Items	Fees
Electric carpets and furniture (small), Desks, tatami mattresses, Weed mower beds (excluding a mattress), sofas (one-person sofas), CRT displays, etc.	1,900 yen
Waste plastics 1m ²	8,600 yen
Mixed waste 1m	8,600 yen

disassemble.

Items	Fees
Sofas (two-person sofas), massage chairs, spring mattresses (double size), etc.	5,000 yen
Glasses and ceramics (one fertilizer bag)	1,200 yen
Metals only (some may change during the year)	Free

The price is for one item, one unit, one piece, one pair, and one sheet. *For items other than the listed, the fee for same kind shall be applied.

Televisions, refrigerators, freezers, washing machines, air conditioners

For the four types of home appliances, the "Home Appliance Recycling Law" stipulates that the

disposers "shall pay recycling fees." Please make sure to dispose using the following methods.

- Disposers shall take back home appliances to the retailers from which the appliances were purchased.
- Disposers shall take back old home appliances to the retailers when they purchase new ones to replace old ones.
- · If the retailer from which the home appliance is purchased is absent or unknown, the disposer shall take it to the oversized garbage collection point (fee-based). • The disassembled items shall not be collected.

Recycling fees (Reference price only. It will depend on manufacturer, size and screen type)

items	lotal tees
Television	5,170 yen
Refrigerators, freezers (Extra charge for products using Freon gas for commercial use)	6,930 yen
Washing machines, driers	4,730 yen
Air conditioners	3,190 yen

The four types of home appliances

Over

Small home appliances (Free)

Oversized waste collection day (From April to July, from September to November)

Hakuba Recycling Center Monday to Friday, every week from 9:00 am to 3:00 pm

*They are also collected for free at Hakuba Recycling Center. (They will be collected throughout the year.)

Please make small household appliances visible and put them out to

the collection area.

If you are not sure whether an item is eligible or not, please contact the staff in charge of resident at the local government office.



clinical thermometers

- Telephones, fax machines
- Mobile phones (including smartphones), modems, routers
- Radios
- Digital cameras. VCRs. DVD recorders. DVD players
- Digital audio players, CD players
- Computers (notebook type, *desktop type, tablet type)
- Displays, monitors (*Oversized waste collection only. CRT type is charged.)
- Hard disks, CD drives
- E-book devices
- Sawing machines
- Electric grinders, electric drills
- Word processors, calculators, electronic dictionaries

- Bathroom scales (body composition scale, body fat scale), digital pedometers
- Film cameras
- microwave
- Kitchen appliances such as rice cockers, dish washers, toasters, and electric barbecue grills
- Fans. dehumidifiers
- Irons, vacuum cleaners
- Printers
 - Hair dryers, electric razors, electric toothbrushes
 - Flashlights, lighting equipment
 - Electronic clocks, electric clocks
 - Electronic keyboards, electronic guitars, electric guitars
 - Electronic and electric toys such as game console

Their accessories (AC adapters, cables, plugs, connectors, chargers, remote controls, etc.) are also eligible.

Watery garbage can account for 60% of the weight of burnable garbage.



The amount of "Food waste" can be reduced with simple efforts!

1. Drain food waste well.

If you want to put "Food waste" out as burnable garbage, drain it thoroughly before placing it at the garbage station. The weight is reduced and the garbage station remains clean without dripping water.

2. Finish all dishes served for you.

The leftovers rot and become a source of smell.Let's try to reduce leftovers also from the hygiene point of view.



3. Do not cook too much.

Cooking too much meals can increase the amount of garbage. Adjusting the amount meal to cook can also save on energy bills.



Concerning processing of food waste at home.

Food waste can be processed at home by using compost, etc., without disposing of it as garbage.

- Process in your own field: Use compost etc. to process food waste in the field.
- Electric garbage disposal unit: Let's treat food waste using an electric garbage disposal unit.
- Garbage composting base material: Use cardboard or crates to make compost using the base material.
- Efforts for composting in villages: Let's compost food waste and use it as compost for rice and vegetable fields.

Subsidies System for Garbage Composting. (Try to compost and reduce food waste.)

• Subsidy for purchasing a household garbage disposal unit. Subsidy 2/3 of the purchase price (up to 40,000 yen).

Subsidy for purchasing garbage composting base materials "Waku Waku Packun" Subsidy of 300 yen per item for a fixed price of 605 yen. (Available at JA Okita Otari Branch for 305 yen each.)

 Subsidy for purchasing garbage disposal equipment for businesses Subsidy within 1/2 of the purchase price (up to 1,000,000 yen).

(If you are planning to purchase one, please consult the staff in charge of resident at the local government office in advance.)

• Subsidy for setting up a composting facility in village, etc. Subsidy within 1/2 of the cost of equipment required for setting up the facility (up to 500,000 yen). (If you plan to install one, please consult the staff in charge of resident at the local government office in advance.)

Subsidies concerning garbage stations

Subsidy for Waste Station Installation and Renovation Projects

If you plan to renovate or set up a waste station in each area to make it easier to take out recyclable waste (e.g. making a recycle station, installing shelves inside the station, etc.), please consult the staff in charge of resident at the local government office.





[Items that cannot be processed even by Otari Village/North Alps Wide Area Union]

The following items cannot be accepted even by Otari Village/North Alpus Wide Area Union. Please dispose of them at the responsibility of waste disposers.

Dangerous and harmful items

Materials with inflammability, irritating odor or toxicity such as pesticides (including containers), lacquer, paints, fuel oil, thinner, engine oil, machine oil, propane containers, fire extinguishers, etc.

- Ask a store, fuel store, or industrial waste disposal company to take them over.
- For pesticides (containers), please consult with JA Daihoku Otari Farming Center (0261-82-2042).

Industrial waste

- Industrial waste: Items that are discharged from companies, shops, and offices and are specified by law.
- Building waste materials: Pillars, wall materials, window frames, floor paints, curing sheets, packing materials, etc.
- Agricultural waste such as agricultural mulch, greenhouse, ridge sheets, nursery boxes, fertilizer bags and agricultural equipment
- Ask an industrial waste disposal contractor and distributer to collect them.
- •Please process appropriately according to the Waste Management Law.
- Concerning agricultural vinyl, please consult with JA Daihoku Otari Farming Center (0261-82-2042).

Medical waste

- Injection needles, their containers, pharmaceuticals, etc.
- •Please consult medical institutions, distributors, or stores where you purchased the products.